


BEST IN CLASS

Application:

The moving coil panel meters, DSL 48/72/96/144 housed in molded polycarbonate cases are suitable for the measurement of DC currents and voltages. These instruments offer several advantages in switchboards and generating set panels. A number of meters can be mounted in a panel cut out (mosaic mounting). Front glass, bezel, and dial can be easily replaced.



Movement:

Moving coil movement has pivots of very high hardness. Movement is suspended between spring loaded sapphire jewels. Movement is properly shielded and critically damped by eddy currents induced in coil former.

Features:

- Better Resolution
- Linear Scale
- Glass filled polycarbonate housing (UL 94-V-0)
- Knife Edge Pointer
- Easily replaceable glass and bezel

Applicable Standards:

Nominal case and cutout dimensions for indicating measuring instruments.

Scale and pointer for electrical measuring instruments.

Connections and terminal markings for panel meters.

Terminal bolts/leads.

Clamp straps for connections.

Safety requirements and protective measures for electrical indicating

instruments and their accessories.

Performance specifications for direct acting indicating analog electrical

measuring instruments and their accessories.

Environmental conditions

IS 2419 DIN IEC 61554

IS 1248 DIN 43802

IS 1248 DIN 43807

DIN 46200/46282

DIN 46282

IS 9249 DIN 40050 VDE 0110

VDE 0410 IEC 529, IEC 1010

IS 1248 IEC 51/DIN EN 60051

DIN 43701

IS 1248 IS: 9000

VDE/VDI 3540

www.jewellinstruments.com

©2013 Jewell Instruments LLC | 850 Perimeter Road | Manchester, NH 03103 | 800-638-3771



Applicable Standards Cont.:

Front frames for indicating measuring instruments principle dimensions.

UL Combustibility class.

UL 94 V-O

Technical conditions of delivery for electrical instruments.

DIN 43701

Mechanical strength (free fall test, vibration test)

IS 1248 IS 9000 VDE 0411

IEC 1010

Comply with the following European directives: 2004/108/EC (EMC directive), 2006/95/EC (low voltage directive) and amendment 93/68/EEC, For CE marking.

Scale and Pointer:

Pointer	Knife-edge pointer			
Pointer Deflection	0240°			
Scale Characteristics	Linear			
Scale Division	Coarse - Fine			
Scale Length	DSL48	DSL72	DSL96	DSL144
	70mm	106mm	142mm	230mm
Scale Interchangeability	Interchangeable			

Mechanical Data:

Case Details	Molded square case suitable for mounting in control/switchgear panels, machinery consoles
Case Material	Polycarbonate, flame retardant and drip proof as per UL 94 V-0
Front Fascia	Glass
Color of Bezel	Black
Position of Use	Vertical
Panel Fixing	Mounting Clamp
Mounting	Stackable in a single cutout
Panel Thickness	≤ 25 mm

Terminals:

Voltmeters and Ammeters < 5A	Hexagon studs, M4 screws and wire clamps E3
Ammeters 5A	Threaded studs M6 with nuts
Ammeters > 60A	Threaded studs M8 with nuts



BEST IN CLASS

Electrical Data:

Measured Quantity	DC Voltage or Current	
Overload Capacity	(acc. To IS: 1248/IEC 51)	
Continuously Short Duration	1.2 times rated voltage/current	
Ammeters	10 times, 5 sec: 1 overload 10 times, 0.5 sec: 9 overload	
Voltmeters	2 times for 5 sec: 1 overload 2 times for 0.5 sec: 9 overloads	
Enclosure Code (IEC 529)	IP 52 case IP 00 for terminals without back cover IP 20 for terminals with back cover	
Insulation Class	Group A according to VDE 0110	
Rated Insulation Voltage	1000 V	
Proof Voltage Testing	3 kV	
Installation Category	600 VCAT III (IEC 1010)	
Insulation Resistance	> 50 Mohm at 500 V d.c.	

Accuracy at Reference Conditions:

Accuracy Class	1.5 according to IS: 1248 (IEC 51/DIN EN 60051)

Reference Conditions:

Ambient Temperature	23°C ± 2°C
Position of Use	Nominal position ± 1°
Input	Rated value of measured quantity
Other Conditions	IS: 1248 (IEC 51/DIN EN 60051)

Nominal Range of Use:

Ambient Temperature	050°C
Position of Use	Vertical ± 5°
External Magnetic Field	0.5 mT



BEST IN CLASS

Environmental Conditions:

Climatic Suitability	Climate category II as per IS: 1248 (climatic class 3 according to VDE/VDI 3540)
Operating Temperature	-10+55°C
Storage Temperature	-25+65°C
Relative Humidity	≤ 75% annual average, non-condensing
Shock Resistance	15g. 11 ms
Vibration Resistance	10-55-10 Hz/0.15 mm
	1.5 g at about 50 Hz

Options:

Case

Front Fascia	Antiglare Glass
Color of Bezel	Red, Yellow, Blue, White
Red Index Pointer	Front adjustable on site
Position of Use	On request 0°180°

Dial

Blank Dial	With initial and end values marked
Special Markings	Numbering/Lettering
Division Dials	Basic divisions without numbering
Color Markings/Bands	Red or Green

Other

Zero Position	Center zero or off-set zero
Increased Sensitivity	4kohm/V for voltmeters 1600V 10kohm/V for voltmeters 15150V
Adjustment of Resistance (Sensitivity)	Within ± 1% at 23°C

BEST IN CLASS

Standard Measuring Ranges:

D. C	D. C. Current		D. C. Voltage	
Rated Value	Approx Voltage drop	Rated Value	Sensitivity (+ 10%)	
50 uA 4 60 uA 4 75 mA 100 uA 7 150 uA 250 uA 400 uA 600 uA 1 mA 7 1.5 mA 2.5 mA 4 mA 5 mA 6 6 mA	540 mV 540 mV 540 mV 970 mV 970 mV 810 mV 900 mV 500 mV 500 mV 500 mV 500 mV 40 mV 40 mV	60 mV 7 75 mV 7 100 mV 7 150 mV 7 250 mV 7 400 mV 7 600 mV 7 750 mV 7 1 V 7 1.5 V 7 2.5 V 7 4 V 7 6 V 7	200 ohm/V 200 ohm/V 200 ohm/V 200 ohm/V 1 kohm/V 1 kohm/V	
10 mA 15 mA 20 mA 25 mA 40 mA 60 mA 150 mA 150 mA 200 mA 250 mA 300 mA 400 mA 500 mA 600 mA 750 mA	75 mV 60 mV	10 V 7 15 V 7 25 V 7 30 V 7 40 V 7 60 V 7 150 V 7 250 V 7 300 V 7 400 V 7 400 V 7 600 V 7	1 Kohm/V	
1.5 A 2. 5 A 4 A 5 A 6 A 10 A 15 A 20 A 25 A 30 A 40 A *6 60 A *6 100 A*6	60 mV 60 mV	For use on external shunt 50 mV ¹⁶ 60 mV ¹⁶ 75 mV ¹⁹	200 ohm/V 200 ohm/V 200 ohm/V 200 ohm/V	

^{*4} Accuracy Class 2.5

Accessories:

Safety Terminal Protection

Full sized polycarbonate back cover to provide protection against accidental contact (hand and fingers) acc. To IS 9249, VDE 0410.

^{*5} Not applicable for DSL 72

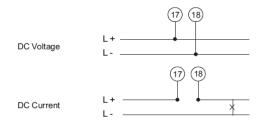
^{*6} Total lead resistance of 0.035 ohm is considered for mV ranges while calibrated.

^{*7} Applicable for DSL 48

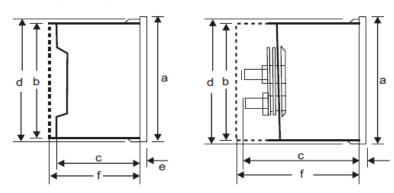


BEST IN CLASS

Connections:



Dimensions:



Dimensions in mm		DSL48	DSL72	DSL96
Bezel	а	48	72	96
Case	b	43.5	66	90
Depth	c*	53	53	53
	d	44.5	67.5	91.5
	e	5.5	5.5	5.5
Cutout Size		45 ^{+0·6}	68 ^{+0·7}	92 ^{+0·8}
Weight (approx.)		0.13 kg	0.25 kg	0.30 kg
Depth with back cover	f**	64	64	64
	•			

^{*}c = 68 mm, for I= 5 to 60A

Safety Precautions:

- 1) Instruments with damaged bezel or glass must be disconnected from the mains.
- 2) Adequate safety clearance must be maintained to control panel fasteners and to sheet metal housing. If non-insulated connector wires are used.
- 3) The back cover must be snapped in to place after connector wires have been clamped for protection against accidental contact.

www.jewellinstruments.com

^{*}c = 78 mm, for I> 60A

^{**}f = 70 mm, for I= 5 to 60A



BEST IN CLASS

Safety Precautions Cont.:

- 4) Bezel, Scale and Glass may only be replaced under voltage free conditions.
- 5) Instruments are to be used in a grounded panel.

Ordering Information:

Type DSL	Moving coil panel meter 240° scale
Front Dimension	
48	48mm x 48mm
96	96mm x 96mm
72	72mm x 72mm
144	144mm x 144mm
Measuring Ranges	Refer to table inside
Front Fascia	Normal Glass *1
	Antiglare Glass *3
	Polycarbonate Glass *3
Color of Bezel	Black
	Red, Blue, Yellow, White *3
Position of Use	Vertical *1
	On request 0180° *3
Terminal Protection	Full sized polycarbonate back cover
Zero Position	Center *1, Off-set zero *3
Increased Sensitivity	4 kohm/V for voltmeters 15150 V*3
Adjustment	
Resistance	Within ±1% at 23°C*3
Sensitivity	
Dial	Standard scale same as measuring range *1
	Black dial with division *3
	Additional lettering on request *3
	Additional numbering on request *3
	Colored marking red or green *3
	Colored sector red or green *3
Logo	Jewell

^{*1} Standard

Ordering Example

DSL 72 measuring range 0...20 mA, dial with 0...100°C, red mark at 37°C

Specifications are subject to change without notice (01/2014)

www.jewellinstruments.com

©2013 Jewell Instruments LLC | 850 Perimeter Road | Manchester, NH 03103 | 800-638-3771

^{*3} Please clearly add the desired specifications while ordering.